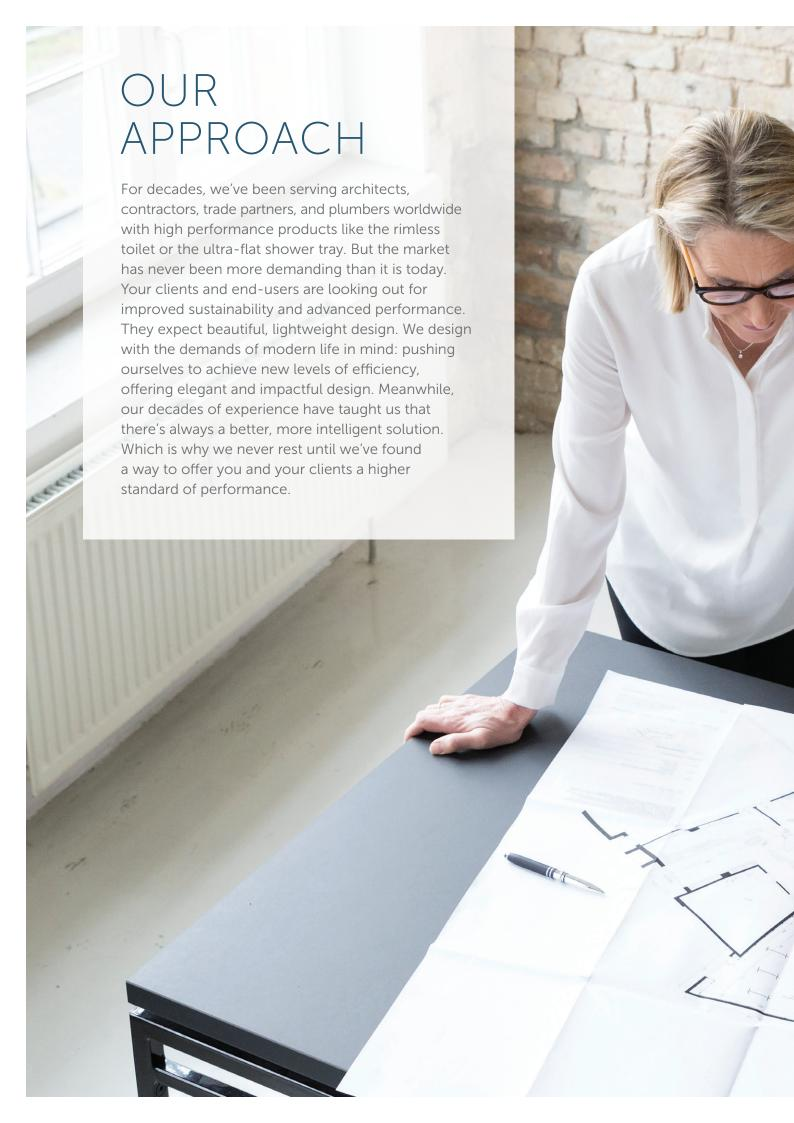
STRADA II.
A VERSATILE CERAMIC
RANGE WITH STYLISH,
CONTEMPORARY
CURVES.













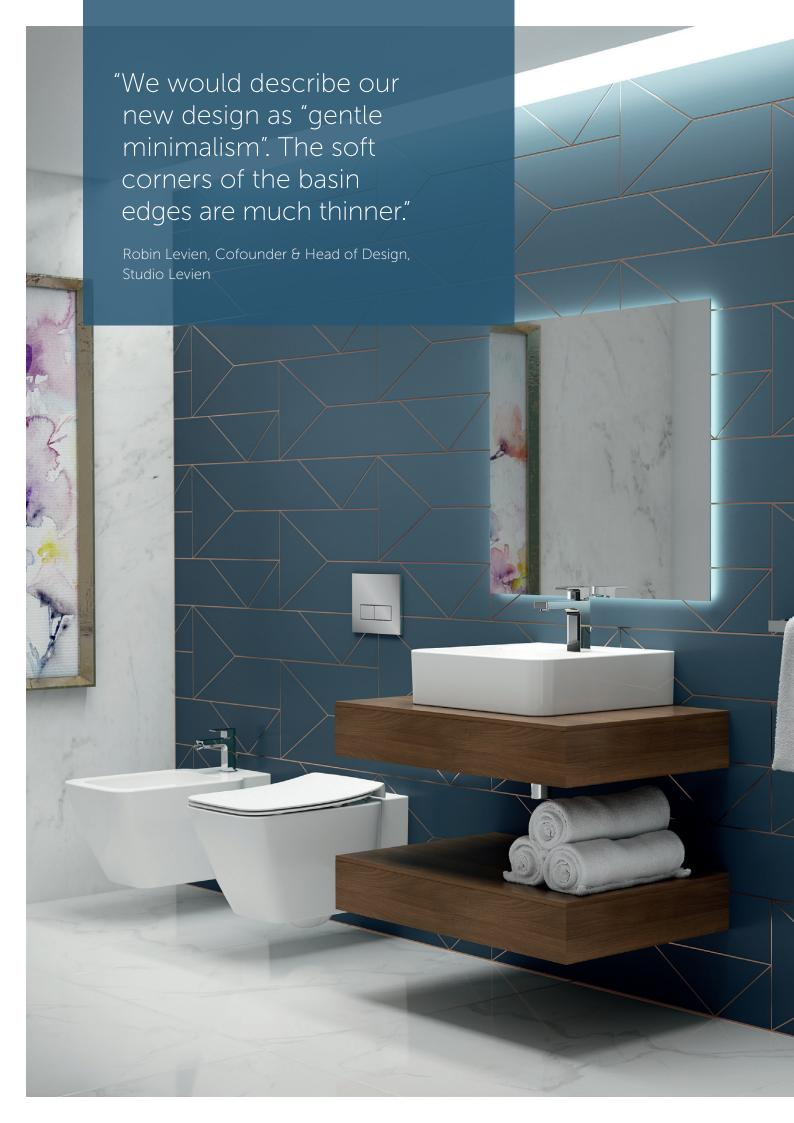
THE RANGE RESTYLED


The new aesthetic of STRADA II retains the distinctive geometric shapes of the original STRADA, but with softer angles created by leading industrial designers Studio Levien. From basins to toilets and bidets, all the elements complement each other perfectly, so it's simpler to mix and match individual solutions within the range. Its vessels and vanities are also compatible with furniture from Ideal Standard's TONIC II, CONNECT AIR, TESI and ADAPTO ranges, which along with different finishes, offers countless options and even more flexibility for your design.

Whether you are renovating or developing a new project, STRADA II delivers the perfect combination of flexibility and functionality to design the bathroom that answers your clients' needs.

FEATURES

- 1 Soft, geometric design
- 2 AquaBlade® technology on all toilet models for superior hygiene
- 3 Invisible fixation maintains clean lines and elegance
- 4 Slim, easy take-off seats and covers for easier cleaning
- 5 Compatible furniture ranges to enhance bathroom design







A WHOLE COLLECTION OF CURVES


To create a next-generation bathroom range that builds on the success of the original STRADA, we have drawn on the expertise of international industrial designers for STRADA II. Our collaboration with Studio Levien has led to softer geometric shapes with more contemporary curves to address today's aesthetic tastes. With STRADA II, your bathroom design is certain to be on trend.

STRADA II can enhance any specification, because the large variety of vessels, vanities, basins (with or without tap holes and overflows), toilets and bidets has been designed to allow you to flexibly combine elements and complementary furniture solutions.

THE MOST FLEXIBLE BASIN RANGE

STRADA II has basins to satisfy every design need. With vessels, vanities, under-counter, semi-countertop, and handrinse models available, the range is suitable for every type and size of project – even guest solutions.

Models are available in sizes ranging from 38cm to 120cm and can be specified with or without overflows and tap holes.



"I believe that our new version of STRADA maintains the essential simplicity but the softer, lighter design is what's required for years to come."

Robin Levien, Cofounder & Head of Design, Studio Levien

Elegant, thin rim for contemporary bathroom designs







A number of models feature distinctive design elements such as a clever rim to help prevent objects falling from the deck

FLOWING WITH FUNCTIONALITY

All STRADA II toilet bowls are equipped with AquaBlade[®]. Launched in 2015, AquaBlade[®] is the patented Ideal Standard innovation for superior flushing, even at low water volumes.

100% OF SURFACE FLUSHED CLEAN

With a more intelligently designed and positioned channel and a smooth, gently curved surface, AquaBlade® cleans 100% of the inner bowl below the channel, outperforming all existing toilets to deliver the highest levels of hygiene and cleanliness.

PREVENTS SPLASHING, IMPROVES HYGIENE.

Lucideon, the independent materials development and commercialisation organisation, has independently tested Aquablade® against one of the bestselling rimless toilets in Europe. The results are: where 20% of splashes come from dirty bowl water for the rimless, Aquablade®'s optimised water pressure and smooth curves prevent all splashes from dirty bowl water.

EASIER TO KEEP CLEAN

AquaBlade®'s improved hygiene also considerably reduces the need for cleaning. Its perfect combination of elegant design and efficiency results in savings on time and cleaning materials.

LESS NOISE

Aquablade® is quieter too. Its flush has been proven to be 62% quieter than competitors' rimless bowl models and 25% quieter than a standard flush.

Aquablade® was tested by the independent materials development and commercialisation organisation Lucideon

* 8 pieces were tested for Ideal Standard by independent materials technology company Lucideon









BOWLS WITH BENEFITS

Whether wall-hung or back-to-wall models, bowls and bidets in the STRADA II range all feature ingenious invisible fixations. They maintain the clean aesthetic coolness of the bathroom. They're also designed for simple installation and make cleaning easier too, with no nooks or crannies where dust can collect.

STRADA II bowls are fitted with easy-to-takeoff seats and covers, for normal and soft-close versions, which allow for quicker cleaning, leading to time and, therefore, cost savings.

MORE COMFORTABLE

The inner rim of the seat is more rounded for extra comfort



REMOVABLE SEATS AND COVERS

Simply unclip the seat to clean underneath



SOFT-CLOSE SEAT

is silent and safe

The slim, attractive seat


SAVE WATER


With dual flush 4.5/3.0 litre flushing

EASY CLEANING

Hidden fixations reduce the places where dirt can collect











A STYLE FOR ALL SPACES

STRADA II help you design bathrooms with practicality, elegance and flexibility.

STRADA II is compatible with many different Ideal Standard storage solutions including the TONIC II, CONNECT AIR, TESI and ADAPTO ranges. Each furniture range comes with a set of finishes to choose from such as glossy white, dark wood, light blue or glossy grey. Match the finish to the bathroom atmosphere you want to create.

BASIN UNITS

STRADA II compatible furniture echoes the cool lines of the basins and vessels while delivering storage space that declutters. For that extra touch of luxury, all models come with soft-close doors and drawers.

CABINETS

With a range of different heights, Ideal Standard cabinets allow for vertically increased storage rather than crowding the bathroom space with wider units. For flexibility, many of the cabinets are available with a choice of right or left-handed doors.

MIRRORS AND LIGHTS

Ideal Standard also has a range of mirrors, mirror cabinets and lights to complement Strada II, which can add an elegant finishing touch to your bathroom design.





Glossy White



Light Wood

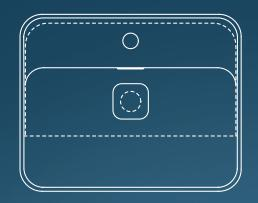


Dark Wood



Light Glossy Blue

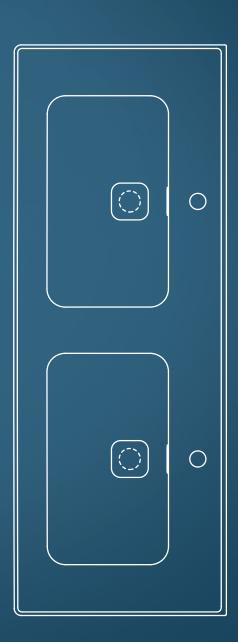
Many other finishes available



STRADAII







TECHNICAL SPECIFICATIONS

STRADA II VANITY TECHNICAL SPECIFICATIONS

STRADA II VANITY 124CM

STRADA II VANITY 124CM

STRADA II VANITY 104CM







Model	Ref
Vanity	T300501

- Vanity · Vanity with overflow
- No tap hole

Model

- Suitable for wall fixation
- Ceramic waste cover included
- Compatible with Connect Air double units 120cm, or Strada II semi-pedestal T299601
- Model Ref T300401 Vanity
 - · Vanity with overflow
- 1 tap hole

Ref

T363601

- Suitable for wall fixation
- Ceramic waste cover included
- Compatible with Tesi, Connect Air and Tonic II 100cm basin units, or Strada II semi-pedestal T299601

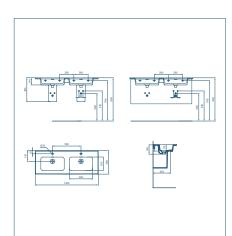
semi-pedestal T299601

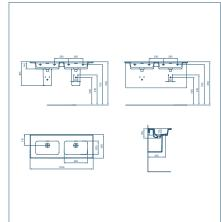
• Vanity with 2 overflows

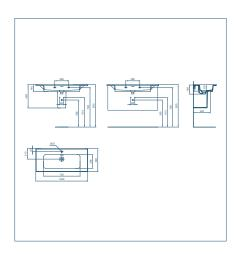
• Suitable for wall fixation

• 2 tap holes









STRADA II VANITY 104CM

STRADA II VANITY 84CM

STRADA II VANITY 84CM







Model	Ref
Vanity	T363501

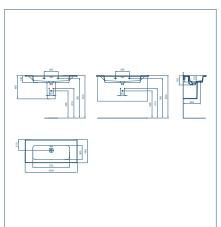
- /anity T363501 \
- Vanity with overflow No tap hole
- Suitable for wall fixation
- Ceramic waste cover included
- Compatible with Tesi, Connect Air and Tonic II 100cm basin units, or Strada II semi-pedestal T299601
- Vanity T300301
- Vanity with overflow 1 tap hole

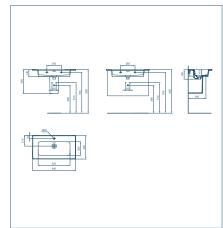
Model

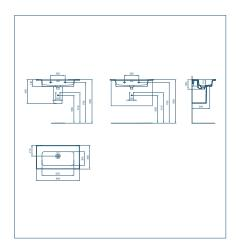
- Suitable for wall fixation
- Ceramic waste cover included
- Compatible with Tesi, Connect Air and Tonic II 80cm basin units, or Strada II semi-pedestal T299601
- Model Ref
 Vanity T363401
- Vanity with overflow
- No tap hole

Ref

- Suitable for wall fixation
- Ceramic waste cover included
- Compatible with Tesi, Connect Air and Tonic II 80cm basin units, or Strada II semi-pedestal T299601







STRADA II VANITY TECHNICAL SPECIFICATIONS

STRADA II VANITY 64CM

STRADA II VANITY 64CM

STRADA II VANITY 54CM







Model	Ref
Vanity	T299101

- Vanity with overflow
- No tap hole

Model

Vanity

- Suitable for wall fixation
- Ceramic waste cover included
- Compatible with Tesi, Connect Air and Tonic II 60cm basin units, or Strada II semi-pedestal T299601
- Model Ref
 Vanity T298801
 - · Vanity with overflow
- 1 tap hole

Ref

T363301

- Suitable for wall fixation
- Ceramic waste cover included
- Compatible with Tesi 50cm basin units, or Strada II semi-pedestal T299601

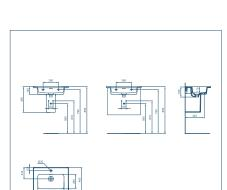
 Compatible with Tesi, Connect Air and Tonic II 60cm basin units, or Strada II semi-pedestal T299601

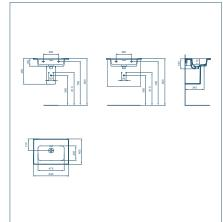
Ceramic waste cover included

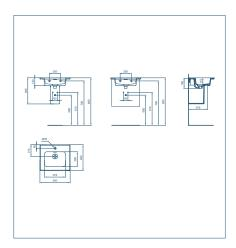
Vanity with overflow

• Suitable for wall fixation

1 tap hole





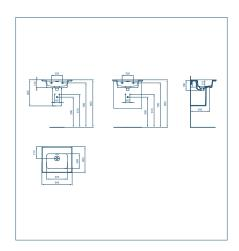


STRADA II VANITY 54CM



Model	Re
Vanity	T363201

- Vanity with overflow No tap hole
- Suitable for wall fixation
- Ceramic waste cover included
- Compatible with Tesi 50cm basin units, or Strada II semi-pedestal T299601



STRADA II VESSEL TECHNICAL SPECIFICATIONS

STRADA II VESSEL 60X40CM

STRADA II VESSEL 60X40CM

STRADA II VESSEL 50X40CM







Ref

Model	Ref
Vaccal	T200801

- Vessel T299901
- Vessel T296601

- · Vessel with overflow
- 1 tap hole
- Ceramic waste cover included
- Compatible with Tesi, Connect Air, Tonic II and Adapto furniture
- Vessel with overflow
- No tap hole

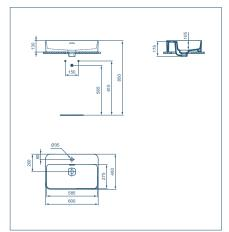
Model

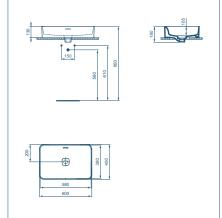
- Ceramic waste cover included
- Compatible with Tesi, Connect Air, Tonic II and Adapto furniture
- Vessel with overflow
- 1 tap hole

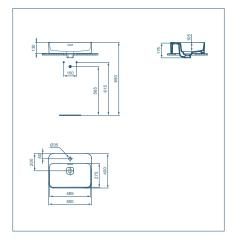
Model

Ref

- Ceramic waste cover included
- Compatible with Tesi, Connect Air, Tonic II and Adapto furniture







STRADA II VESSEL 50X40CM

STRADA II VESSEL 50X40CM

STRADA II VESSEL 50X35CM







Model	Ref
\/accal	T206701

- Vessel T296701
- Vessel with no overflow
- No tap hole
- Ceramic waste cover included
- Compatible with Tesi, Connect Air, Tonic II and Adapto furniture
- Vessel T296501
- No tap hole

• Vessel with overflow

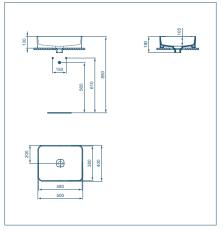
Model

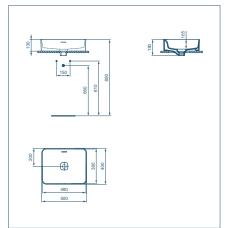
- Ceramic waste cover included
- Compatible with Tesi, Connect Air, Tonic II and Adapto furniture
- Model
 Ref

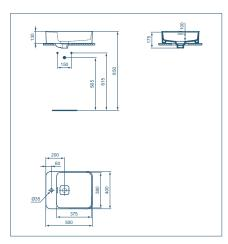
 Vessel
 T296401
 - Vessel with overflow
 - 1 tap hole

Ref

- Non-handed: installation on the left or right side
- Ceramic waste cover included
- Compatible with Tesi, Connect Air, Tonic II and Adapto furniture







STRADA II VESSEL TECHNICAL SPECIFICATIONS

STRADA II VESSEL 40CM

STRADA II VESSEL 40CM

STRADA II VESSEL 75CM







Model	Ref
Vessel	T296201

Vessel with no overflow

Ceramic waste cover included

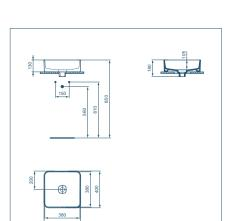
Tonic II and Adapto furniture

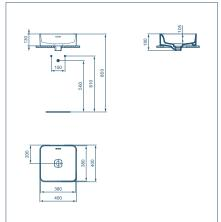
· Compatible with Tesi, Connect Air,

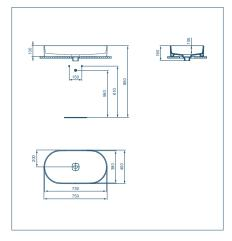
• No tap hole

- Model
 Ref

 Vessel
 T296301
- Vessel with overflow
- No tap hole
- Ceramic waste cover included
- Compatible with Tesi, Connect Air, Tonic II and Adapto furniture
- Model Ref Vessel T298001
- Vessel with no overflow
- No tap hole
- Ceramic waste cover included
- Compatible with Tesi, Connect Air, Tonic II and Adapto furniture







STRADA II VESSEL 60CM

STRADA II VESSEL 60CM

STRADA II VESSEL 45X45CM





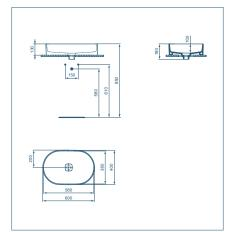


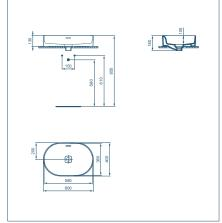
Model	Ref
Vessel	T298101

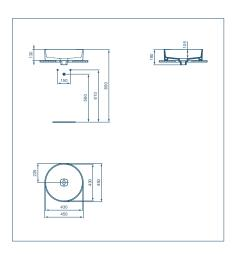
- Vessel with no overflow
- No tap hole
- Ceramic waste cover included
- For combination with Tesi, Connect Air, Tonic II and Adapto furniture
- Model
 Ref

 Vessel
 T360401
- Vessel with overflow
- No tap hole
- Ceramic waste cover included
- Compatible with Tesi, Connect Air, Tonic II and Adapto furniture
- Model
 Ref

 Vessel
 T295901
- Vessel with no overflow
- No tap hole
- Ceramic waste cover included
- For combination with Tesi, Connect Air, Tonic II and Adapto furniture







STRADA II VESSEL TECHNICAL SPECIFICATIONS

STRADA II VESSEL 45X45CM

STRADA II VESSEL 38X38CM

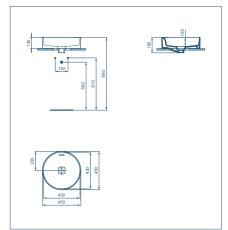


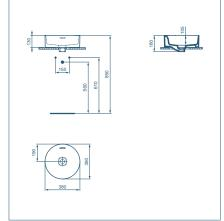


Model	Ref
Vessel	T296101

- Model
 Ref

 Vessel
 T292901
- Vessel with overflow
- No tap hole
- Ceramic waste cover included
- For combination with Tesi, Connect Air, Tonic II and Adapto furniture
- Vessel with overflow
- No tap hole
- Small ceramic waste cover included
- For combination with Tesi, Connect Air, Tonic II and Adapto furniture





STRADA II BASIN

TECHNICAL SPECIFICATIONS

STRADA II BASIN 120CM

STRADA II BASIN 120CM

STRADA II BASIN 120CM







Model	Ref
Basin	T359501

· Basin with overflow

• Suitable for wall fixation

• Ceramic waste cover included

• Compatible with semiped T299601

• 2 tap holes

- Basin with overflow
- 1 tap hole

Model

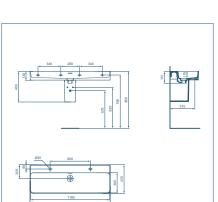
- Suitable for wall fixation
- Ceramic waste cover included
- Compatible with semiped T299601
- Model
 Ref

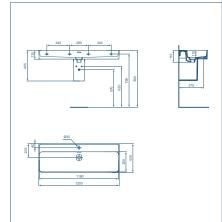
 Basin
 T364101
- Basin with overflow
- No tap hole

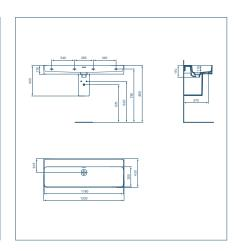
Ref

T300601

- Suitable for wall fixation
- Ceramic waste cover included
- Compatible with semiped T299601







STRADA II BASIN TECHNICAL SPECIFICATIONS

STRADA II BASIN 100CM

STRADA II BASIN 100CM

STRADA II BASIN 80CM







Ref

Model	Ref
Basin	T300201

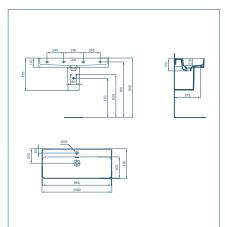
- Model
 Ref

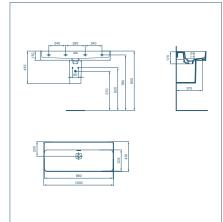
 Basin
 T364001
 - in T364001 Basin T300101

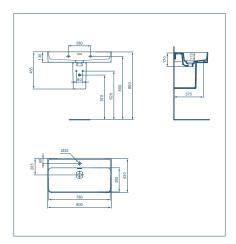
- Basin with overflow
- 1 tap hole
- Suitable for wall fixation
- Ceramic waste cover included
- Compatible with semiped T299601
- Basin with overflow
- No tap hole
- Suitable for wall fixation
- Ceramic waste cover included
- Compatible with semiped T299601
- Basin with overflow
- 1 tap hole

Model

- Suitable for wall fixation
- Ceramic waste cover included
- Compatible with semiped T299601







STRADA II BASIN 80CM

STRADA II BASIN 60CM

STRADA II BASIN 60CM







Model	Ref
Basin	T363901

• Basin with overflow

• Suitable for wall fixation

Ceramic waste cover included

• Compatible with semiped T299601

• No tap hole

- Basin T300001
- Basin with overflow
- 1 tap hole

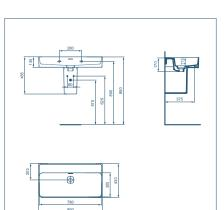
Model

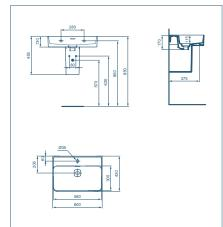
- Suitable for wall fixation
- Ceramic waste cover included
- Compatible with semiped T299601
- Model
 Ref

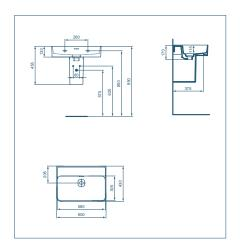
 Basin
 T363801
- Basin with overflow
- No tap hole

Ref

- Suitable for wall fixation
- Ceramic waste cover included
- Compatible with semiped T299601







STRADA II BASIN TECHNICAL SPECIFICATIONS

STRADA II BASIN 50CM

STRADA II BASIN 50CM

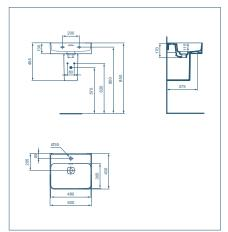


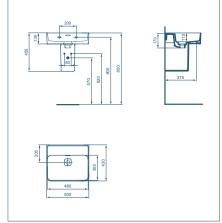


Model	Ref
Racin	T292801

- Model
 Ref

 Basin
 T363701
- Basin with overflow
- 1 tap hole
- Ceramic waste cover included
- Suitable for wall fixation
- Compatible with semiped T299601
- Basin with overflow
- No tap hole
- Ceramic waste cover included
- Suitable for wall fixation
- Compatible with semiped T299601





STRADA II HANDRINSE TECHNICAL SPECIFICATIONS

STRADA II HANDRINSE BASIN 45CM – RIGHT-HANDED

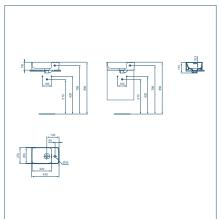
STRADA II HANDRINSE BASIN 45CM – LEFT-HANDED

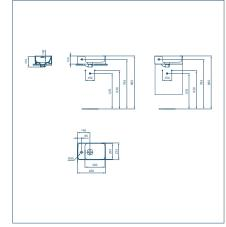




Model	Ref
Handrinse	T299401

- Model Ref
 Handrinse T299501
- · Handrinse with overflow
- Right-handed
- 1 tap hole
- Ceramic waste cover included
- · Handrinse with overflow
- Left-handed
- 1 tap hole
- Ceramic waste cover included





STRADA II COUNTERTOP TECHNICAL SPECIFICATIONS

STRADA II UNDER-COUNTER-TOP BASIN 50X40CM

STRADA II SEMI-COUNTER-TOP BASIN 50X40CM



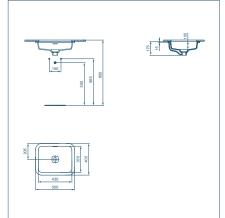


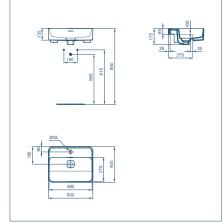
Model Ref

Under-Pin Basin T299201

- Underpin basin with overflow
- No tap hole
- Ceramic waste cover included
- Compatible with Adapto furniture
- Model
 Ref

 Se/CTP Basin
 T299301
- Counter-top basin with overflow
- 1 tap hole
- Ceramic waste cover included





STRADA II TOILET TECHNICAL SPECIFICATIONS





Slim seat



Invisible fixations Soft-close



Easy take-off



STRADA II FLOORSTANDING BOWL AQUABLADE MULTI





Model	Ref
Bowl	T299701

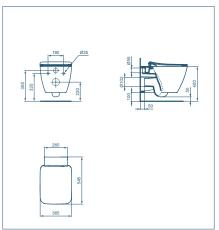
- Model Ref T296801
- AquaBlade technology
- Low flushing toilet (4,5/3 lt)
- Invisible fixations
- Wall-hung bowl
- Seat not included

- AquaBlade technology
- Low flushing toilet (4,5/3 lt)
- Invisible fixations
- Floorstanding bowl
- Seat not included





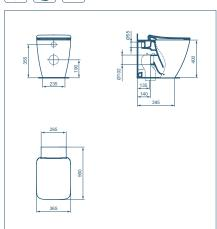












STRADA II SEAT TECHNICAL SPECIFICATIONS

STRADA II SEAT & COVER NORMAL-CLOSE

STRADA II SEAT & COVER SOFT-CLOSE

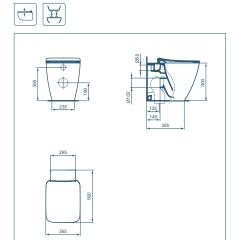


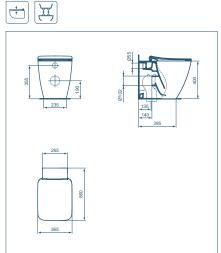


Model	Ref
Seat & Cover	T360001

- Model
 Ref

 Seat & Cover
 T360101
- Slim sandwich seat & cover
- Easy take-off hinges
- Slim sandwich seat and cover
- Soft-close seat
- Easy take-off hinges





STRADA II BIDET TECHNICAL SPECIFICATIONS





Slim seat



fixations Soft-close





STRADA II WALL-HUNG BIDET

STRADA II FLOORSTANDING

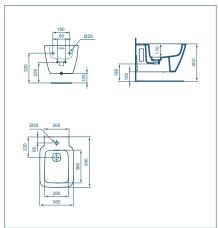


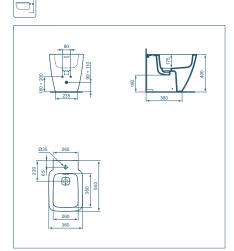


Model	Ref
Bidet	T297101

- Model Ref T296901
- Wall-hung bidet with overflow
- 1 tap hole
- Invisible fixations
- Ceramic waste cover included
- Floorstanding bidet with overflow
- 1 tap hole
- Invisible fixations
- Ceramic waste cover included







STRADA II WASTE TECHNICAL SPECIFICATIONS

STRADA II CHROME WASTE COVER – CLICK-CLACK

STRADA II CHROME WASTE COVER SMALL- CLICK-CLACK



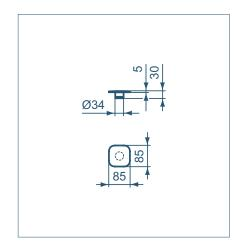


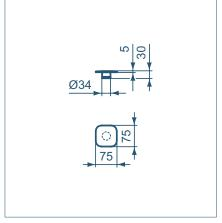
Model	Ref
Waste	T3629AA

 Model
 Ref

 Waste
 T3630AA

- · Click-clack waste cover
- Small click-clack waste cover





STRADA II WASTE TECHNICAL SPECIFICATIONS

STRADA II CERAMIC WASTE COVER

STRADA II CERAMIC WASTE COVER SMALL



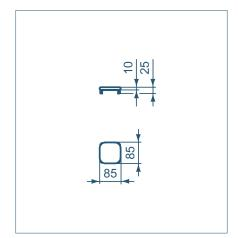


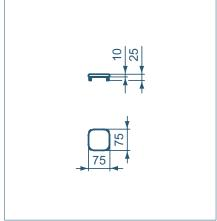
Model	Ref
Waste	T854601

 Model
 Ref

 Waste
 T360301

- Ceramic waste cover to be used with pop-up waste and free waste
- Small ceramic waste cover to be used with pop-up waste and free waste









Ideal Standard Polska Sp. z o.o.

Ul. Ostrowskiego 7

53-238 Wroclaw, Polska

Tel: +48 71 78 68 301 Fax: +48 71 78 68 303

e-mail: dzialhandlowy@idealstandard.pl

www.idealstandard.pl

